#### TRANSPORTATION, DISTRIBUTION & LOGISTICS FY'14 STATEWIDE EDUCATIONAL SUPPLY DATA FROM ILLINOIS COMMUNITY COLLEGES **FY 2014 Completers Degree Type** Total < 1 Year Program Program LWIA Certification Associates Completers Code (CIP) **Program Title** Occupation(s) Truck & Bus Driver/Commercial Vehicle Operators\* 49.0205 **Truck Drivers, Heavy &** Sauk Valley Community College 4 8 8 Tractor/Trailer 5 38 (SOC - 53-3032) Elgin Community College 38 CCC - Olive-Harvey College\*\* 7 2,973 2.973 **Truck Drivers, Light &** Illinois Valley Community College 68 15 68 **Delivery Services** (SOC - 53-3033) Spoon River College 15 35 35 Danville Area Community College 32 32 17 Parkland College 17 45 45 Lincoln Land Community College 20 133 133 Kaskaskia College 24 23 23 Rend Lake College 25 13 13 Illinois Eastern CC Wabash Valley 26 9 9 Shawnee Community College 26 17 17 **Total Program Completers** 3.394 3,394 0

http://www.cyberdriveillinois.com/departments/driver\_education/commercial\_driver\_training/cdlcertschools.pdf.

**Acronyms:** SOC Code is the <u>Standard Occupation Code</u> used in federal and state labor market statistical systems.

CIP Code is the Classification of Instructional Program Code used in federal, state, and local education systems.

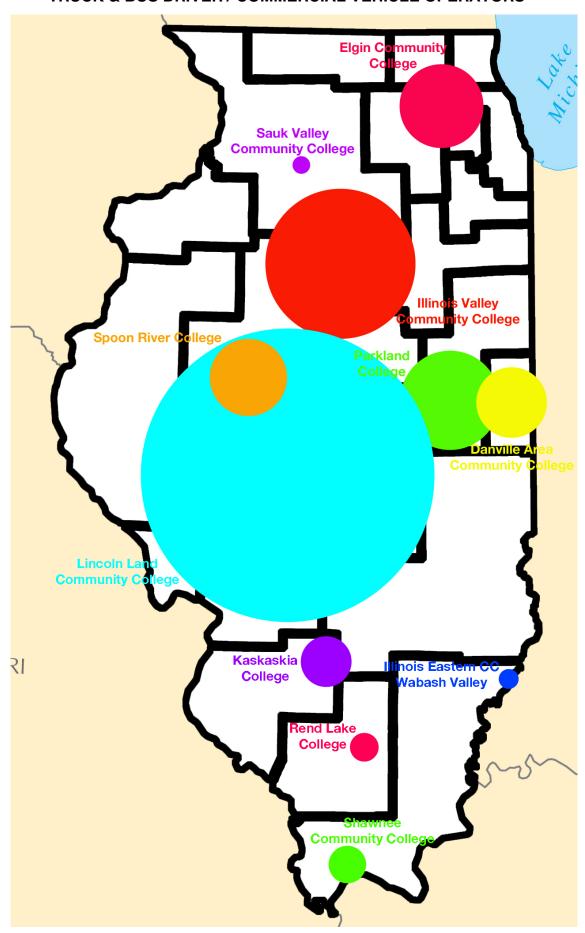
LWIA is the Local Workforce Innovation Area, the basic unit of Workforce Innovation & Opportunity Act program delivery.

**Sources:** IDES 2012-2022 Long-term Occupational Projections ICCB 2014 Annual Certificate/Degree Completers

<sup>\*</sup> The Secretary of State's Drivers Services does not collect training data from their approved schools. See Page 3 for historical counts of CDLs issued and CDL renewals. Therefore the Total Program Completers count does not include data for several private training entities. A list of CDL Training Providers can be found on the website at the following link:

<sup>\*\*</sup> Olive-Harvey figures include Basis Certificates (short-term) in Class C Driver Training, Commercial Driver Training, Commercial Passenger Driver Training, and Limo-Restricted Chauffeur Training

# FY 2014 ICCB PROGRAM COMPLETERS TRUCK & BUS DRIVER / COMMERCIAL VEHICLE OPERATORS



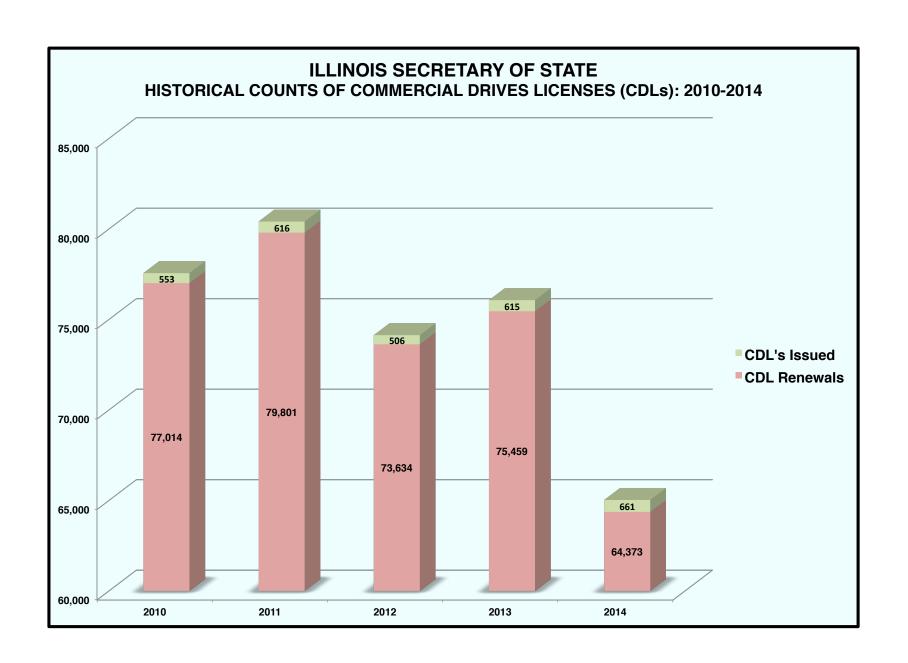
ILLINOIS SECRETARY OF STATE HISTORICAL COUNTS OF COMMERCIAL DRIVERS LICENSES (CDLs): 2010-2014

Year	CDL's Issued	Change	Percent Change	CDL Renewals*	Change	Percent Change
2010	553			77,014		
2011	616	63	11.40%	79,801	2,787	3.60%
2012	506	(110)	-17.9%	73,634	(6167)	-7.70%
2013	615	109	21.50%	75,459	1,825	2.5%
2014	661	46	7.50%	64,373	(11,086)	-14.7%

<sup>\*</sup> CDL Renewals are required every four years

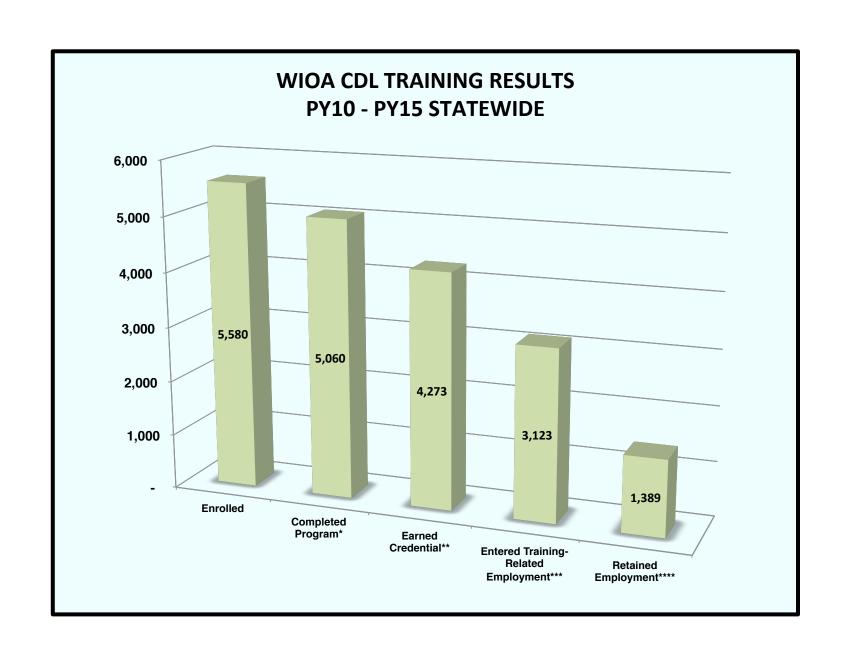
**Source:** Obtained via email correspondence between the Department of Commerce and Economic Opportunity and the Secretary of State Driver Services Department.

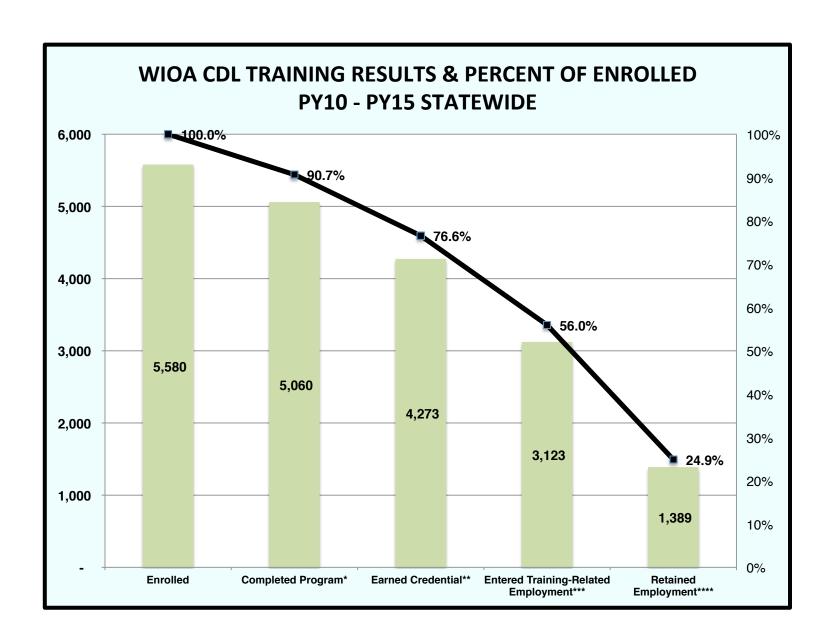
**Note:** Drop in CDL's from 2013-2014 was most likely driven by some new physical/medical requirements. Some license holders may not have been able to meet the requirements, and those who maintained licenses but were not utilizing them may have dropped them for being too burdensome.

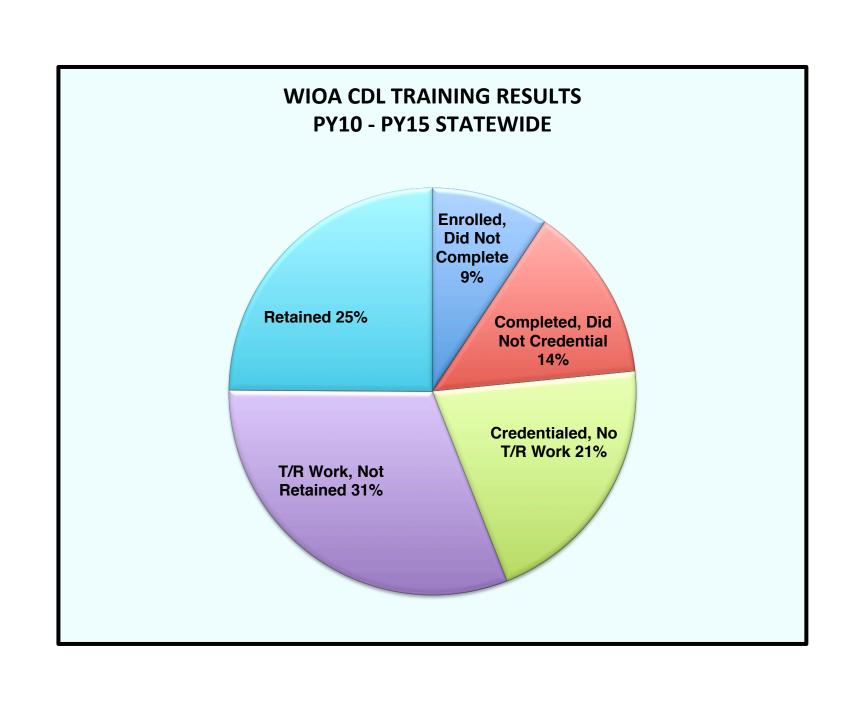


WIOA COMMERCIAL DRIVERS LICENSE TRAINING: PY10 - PY15 BY LWIA

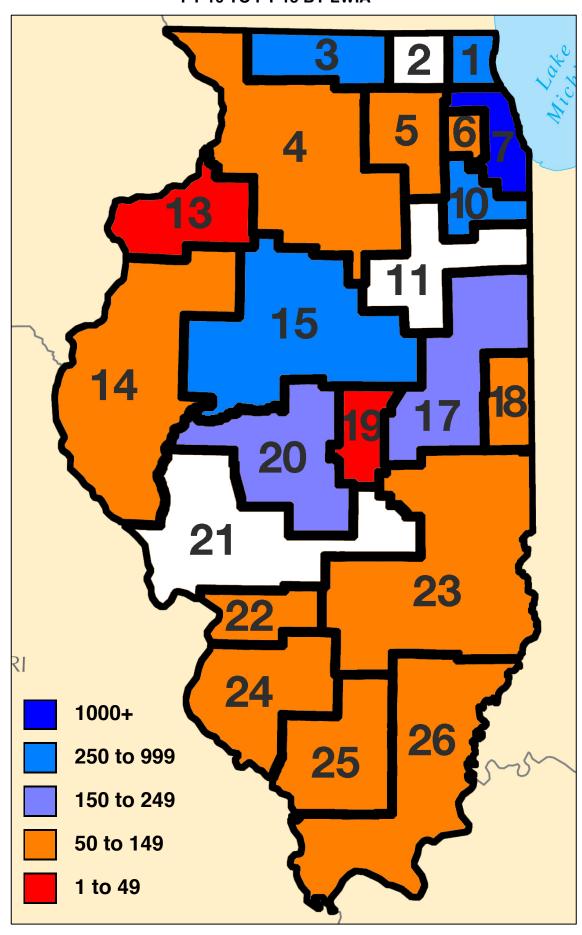
WIOA COMMERCIAL DE	NIVERS LICENSI	= TRAINING: P	110-P113 B1	LWIA	
LWIA	Enrolled	Completed Program	Earned Credential	Entered Training- Related Employment	Retained Employment
LWIA 1 TOTAL	266	230	206	124	46
PERCENT OF ENROLLED	100.0%	86.5%	77.4%	46.6%	17.3%
LWIA 2 TOTAL	-	-	-	-	-
PERCENT OF ENROLLED	-	-	-	-	-
LWIA 3 TOTAL	256	226	206	135	49
PERCENT OF ENROLLED	100.0%	88.3%	80.5%	52.7%	19.1%
LWIA 4 TOTAL	135	125	114	69	48
PERCENT OF ENROLLED	100.0%	92.6%	84.4%	51.1%	35.6%
LWIA 5 TOTAL	77	70	62	43	24
PERCENT OF ENROLLED	100.0%	90.9%	80.5%	55.8%	31.2%
LWIA 6 TOTAL	129	122	100	83	46
PERCENT OF ENROLLED	100.0%	94.6%	77.5%	64.3%	35.7%
LWIA 7 TOTAL	3,014	2,731	2,286	1,680	742
PERCENT OF ENROLLED	100.0%	90.6%	75.8%	55.7%	24.6%
LWIA 10 TOTAL	266	251	198	135	53
PERCENT OF ENROLLED	100.0%	94.4%	74.4%	50.8%	19.9%
LWIA 11 TOTAL	-	-	-	-	-
PERCENT OF ENROLLED	-	-	-	-	-
LWIA 13 TOTAL	22	19	9	8	1
PERCENT OF ENROLLED	100.0%	86.4%	40.9%	36.4%	4.5%
LWIA 14 TOTAL	68	52	47	41	17
PERCENT OF ENROLLED	100.0%	76.5%	69.1%	60.3%	25.0%
LWIA 15 TOTAL	481	444	343	251	84
PERCENT OF ENROLLED	100.0%	92.3%	71.3%	52.2%	17.5%
LWIA 17 TOTAL	159	151	133	110	41
PERCENT OF ENROLLED	100.0%	95.0%	83.6%	69.2%	25.8%
LWIA 18 TOTAL	55	44	42	28	16
PERCENT OF ENROLLED	100.0%	80.0%	76.4%	50.9%	29.1%
LWIA 19 TOTAL	35	34	23	24	15
PERCENT OF ENROLLED	100.0%	97.1%	65.7%	68.6%	42.9%
LWIA 20 TOTAL	157	155	141	126	72
PERCENT OF ENROLLED	100.0%	98.7%	89.8%	80.3%	45.9%
LWIA 21 TOTAL	-	-	-	-	-
PERCENT OF ENROLLED	-	-	-	-	-
LWIA 22 TOTAL	122	108	95	67	29
PERCENT OF ENROLLED	100.0%	88.5%	77.9%	54.9%	23.8%
LWIA 23 TOTAL	99	93	88	71	37
PERCENT OF ENROLLED	100.0%	93.9%	88.9%	71.7%	37.4%
LWIA 24 TOTAL	91	83	78	61	36
PERCENT OF ENROLLED	100.0%	91.2%	85.7%	67.0%	39.6%
LWIA 25 TOTAL	55	42	32	22	11
PERCENT OF ENROLLED	100.0%	76.4%	58.2%	40.0%	20.0%
LWIA 26 TOTAL	93	80	70	45	22
PERCENT OF ENROLLED	100.0%	86.0%	75.3%	48.4%	23.7%
STATE TOTAL	5,580	5,060	4,273	3,123	1,389
PERCENT OF ENROLLED	100.0%	90.7%	76.6%	56.0%	24.9%

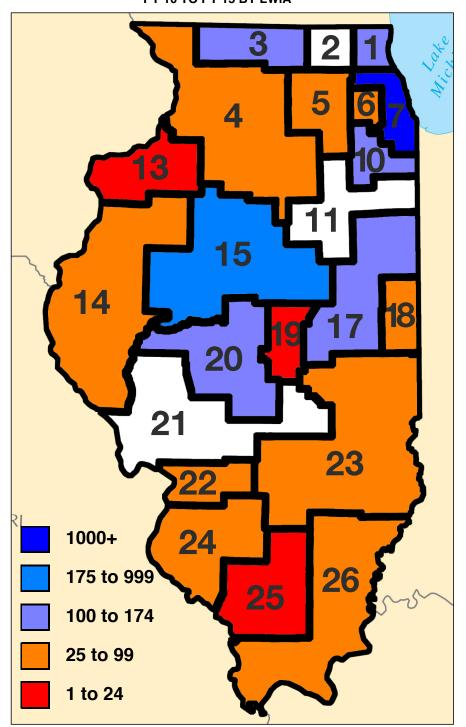


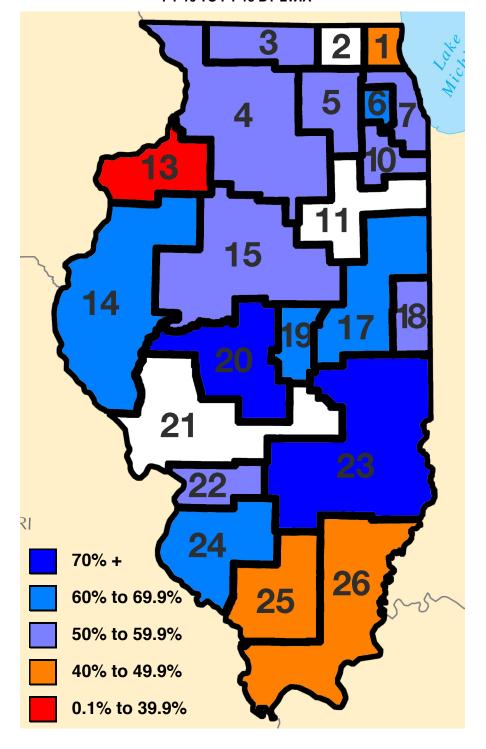


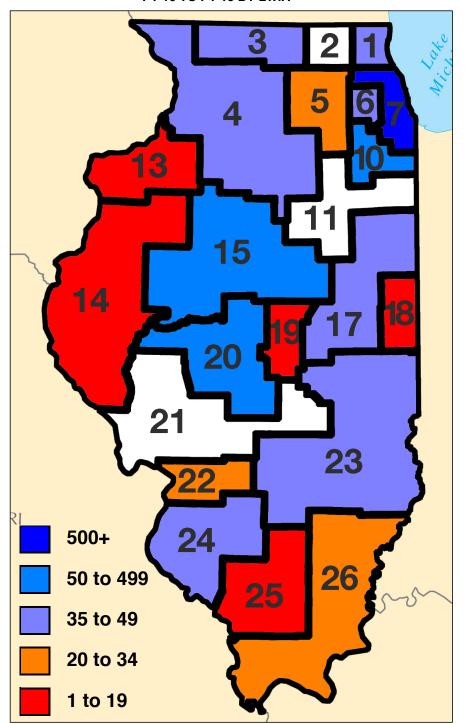


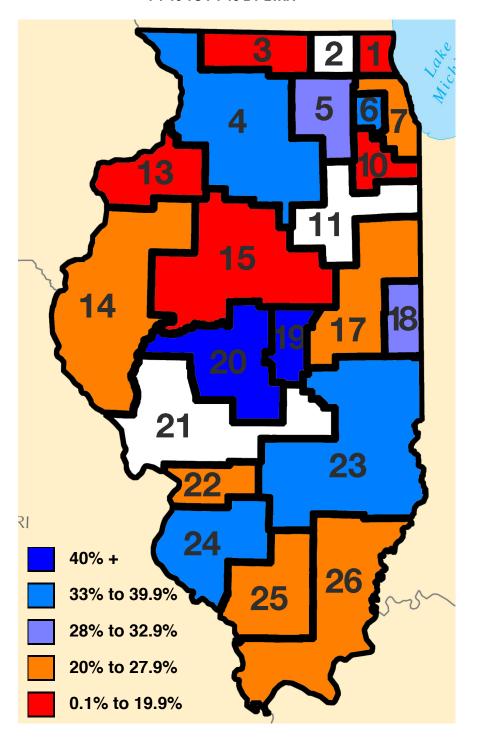
# WIOA COMMERCIAL DRIVERS LICENSE TRAINING: NUMBER ENROLLED PY'10 TO PY'15 BY LWIA











**WIOA COMMERCIAL DRIVERS LICENSE TRAINING: PY10 - PY15** 

TOP AND BOTTOM PROVIDERS BASED ON PERCENT COMPLETED PROGRAM

LWIA	Provider	Туре	Enrolled	Completed Program	Percent Completed Program
7	Oakton Community College	CC	6	6	100.0%
7	Prairie State College	СС	7	7	100.0%
7	Road Runner Driving School	Р	13	13	100.0%
15	Heartland Community College	СС	13	13	100.0%
15	160 Driving Academy	Р	1	1	100.0%
23	Illinois Eastern Community Colleges/WVC	CC	11	11	100.0%
5	Elgin Comm. College District #509	CC	5	4	80.0%
18	Danville Area Community College	СС	55	44	80.0%
25	Rend Lake College	CC	55	42	76.4%
14	Workforce Development Center	СС	46	35	76.1%
14	John Wood Community College	CC	16	12	75.0%

## TRANSPORTATION, DISTRIBUTION & LOGISTICS

**WIOA COMMERCIAL DRIVERS LICENSE TRAINING: PY10 - PY15** 

TOP AND BOTTOM PROVIDERS BASED ON PERCENT EARNED CREDENTIAL

LWIA	Provider	Туре	Enrolled	Earned Credential	Percent Earned Credential
23	Illinois Eastern Community Colleges/WVC	CC	11	11	80.3%
20	Lincoln Land Community College	CC	157	141	73.9%
23	Lake Land College	СС	88	77	71.4%
7	Prairie State College	СС	7	6	69.2%
24	Kaskaskia College	CC	91	78	68.6%
7	Blue Horizon Driving School Inc.	Р	37	19	51.4%
7	Professional Truck Driving School, Inc.	Р	18	8	44.4%
13	EICCD - SCC (IA)	CC	22	9	40.9%
7	Oakton Community College	СС	6	0	0.0%
15	160 Driving Academy	Р	1	0	0.0%

**WIOA COMMERCIAL DRIVERS LICENSE TRAINING: PY10 - PY15** 

TOP AND BOTTOM PROVIDERS BASED ON PERCENT ENTERING TRAINING-RELATED EMPLOYMENT

LWIA	Provider	Туре	Enrolled	Entered Training- Related Employment	Percent Entered Training- Related Employment
20	Lincoln Land Community College	CC	157	126	100.0%
23	Lake Land College	CC	88	65	89.8%
7	Prairie State College	СС	7	5	87.5%
17	Parkland Business Development	Р	159	110	85.7%
19	Richland Community College	СС	35	24	85.7%
7	Villing Driving Cohool	Р	10	F	20 50/
/	Viking Driving School	Р	13	5	38.5%
13	EICCD - SCC (IA)	CC	22	8	36.4%
5	Elgin Comm. College District #509	CC	5	1	20.0%
7	Oakton Community College	CC	6	0	0.0%
15	160 Driving Academy	Р	1	0	0.0%

#### **TRANSPORTATION, DISTRIBUTION & LOGISTICS**

**WIOA COMMERCIAL DRIVERS LICENSE TRAINING: PY10 - PY15** 

TOP AND BOTTOM PROVIDERS BASED ON PERCENT RETAINING TRAINING-RELATED EMPLOYMENT

LWIA	Provider	Туре	Enrolled	Retained Employment	Percent Retained Employment
20	Lincoln Land Community College	CC	157	72	45.9%
19	Richland Community College	СС	35	15	42.9%
23	Lake Land College	СС	88	35	39.8%
24	Kaskaskia College	СС	91	36	39.6%
4	Illinois Valley Community College	CC	102	39	38.2%
7	Prairie State College	CC	7	0	0.0%
14	Southeastern Community College (IA)	CC	6	0	0.0%
7	Road Runner Driving School	Р	13	0	0.0%
5	Elgin Comm. College District #509	СС	5	0	0.0%
7	Oakton Community College	СС	6	0	0.0%
15	160 Driving Academy	Р	1	0	0.0%

#### **LOCATION OF WIOA CDL TRAINING PROVIDERS**

