



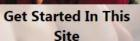
# Work Readiness Assessment Tools and Resources

October 24, 2017

Lacey Pollock — Southern Illinois University, Carbondale/Illinois workNet



Find the Right Job



Find Training

**Explore Career** 

**Options** 



# Ways to Connect



Illinois workNet® is a portal to connect individuals, employers, and education, workforce and community partners to career planning, education and training, and employment resources and tools. The portal connects people to local and statewide in-person and online services.

• Web Portal – http://www.illinoisworknet.com



**jobPrep Mobile App** includes capabilities that assist job seekers with their employment needs, all from the convenience of a smartphone. The free app is available for downloading from iTunes, Google Play and Amazon.

jobPrep Mobile App –
 http://www.illinoisworknet.com/jobprep







# Today you will get:

**Information** 

+

**Free Tools** 

To help your customers identify and reach their career, training, and employment goals.







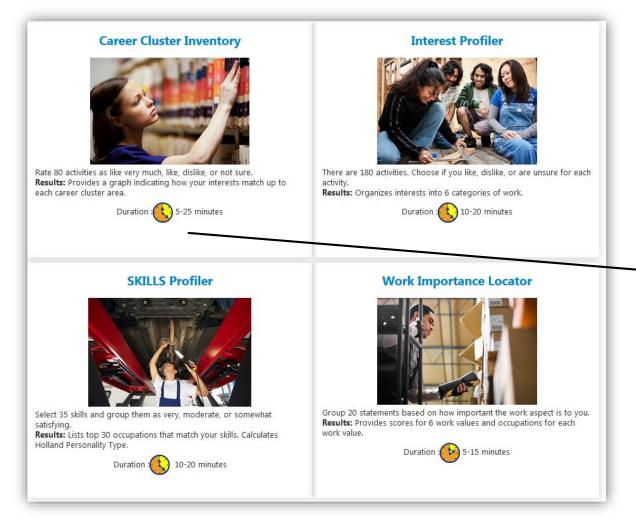
### Top 4 Tips for Customers:

- 1. Translate Skills & Interests
- Research Careers & Complete Assessments
- 3. Research Training
- 4. Be Prepared for the Job Market





# Tip 1: Translate Your Skills and Interests to Careers



Take the Skill and Interest Surveys. Available from My Dashboard

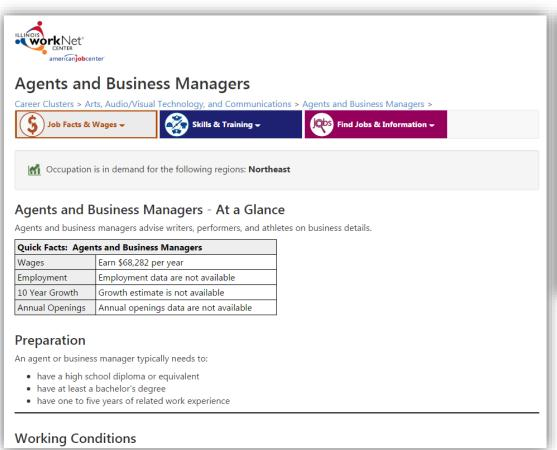


Source: Illinois Career Information System (CIS) brought to you by Illinois Department of Employment Security.



# Tip 2: Research Careers & Complete Assessments

#### **Careers, Wages & Trends**



#### **Demand Occupations**

Title			9	OC Code	Description				Economic Development Region(s)		
	Accountants and Auditors  Hide LMI Information			13-2011	Examine, analyze, and interpret accounting records Read More				Central, West Central, East Central, North Central, Northeast, Northern Stateline, Northwest, Southeast, Southern, Southwest, Statewide		
	EDR Employment (2010)		Employment Change (2010-2022) Number Percent		Average Annual Job Openings Due to Growth Replacements Total			Entry Hourly	Entry Annual	Education Level	On-the- Job Training Level
	Central	2189	125	5.7000%	12	47	59	\$19.16	\$39,850	Bachelor's degree	None
	East Central	911	149	16.4000%	15	19	34	\$19.32	\$40,194	Bachelor's degree	None
	North Central	2201	221	10.0000%	22	48	70	\$19.75	\$41,083	Bachelor's degree	None
	Northeas	t 35780	4436	12.4000%	444	769	1213	\$21.09	\$43,877	Bachelor's degree	None





# Tip 2: Research Careers & Complete Assessments

#### **Pre- and Post-Assessment**

#### **Employment 101 Guide**

Plan To Reach Your Goals

View My Plans



#### Career Readiness: Employment 101 Guide

#### Take Pre-Assessment

You have taken the Pre-Assessment and received a score of 28% correct.

#### Overview:

- 25 multiple choice questions
- Not a timed assessment
- Take it only once
- This assessment is graded but the grade is not counted against you

#### Topics Covered

- Career Exploration
- Training Program
   Exploration
- Workplace Skills
- Job Search Skills
- Goal Setting
- Violence Prevention and Awareness

#### 2. Complete Guide

#### Employment 101 Guide

#### Overview:

- Follow the steps to develop a Career Plan and Job Search Plan
- Use the resources to create a resume and portfolio

#### Planning Tools:

- Skill and Interest Results
- Career and Training Research
- Resume & Portfolio Builder
- · Job Search Organizer
- Achieve Your Goals Notes
- S.M.A.R.T. Plan

#### 3. Take Post-Assessment

#### Post-Assessment

#### Overview:

- 25 multiple choice questions
- · Not a timed assessment
- Unlimited number of attempts
- · Highest score is saved
- Score 70% or higher to earn a Certificate of Completion

#### Topics Covered:

- Career Exploration
- Training Program Exploration
- · Workplace Skills
- · Job Search Skills
- · Goal Setting
- Violence Prevention and Awareness

#### 4. Download Cer

Score 70% or hig the Post-Assessi earn a Certificate Completion.

## Prepare a Career Plan



My Overall Progress

Start with a career plan. Don't worry about getting "locked in" to one career option. This is a starting point for developing a roadmap to reach your employment goals.

#### Prepare a Job Search Plan



Organization and preparation are key factors to finding a job. Start preparing today.

#### Achieve Your Goals



Ease your nerves by being prepared for the first day on the job. Learn about skills to help you succeed in your job.

Set Financial Goals
Practice Skills For Success

Completed 3 of 8 items

Completed 3 of 3 items.

**Explore Careers**  $\sqrt{\phantom{a}}$ 

**Explore Training**  $\checkmark$ 

**Get Qualified** √

Completed 0 of 2 items.

Find Jobs

Completed 0 of 3 items.

Start a Job

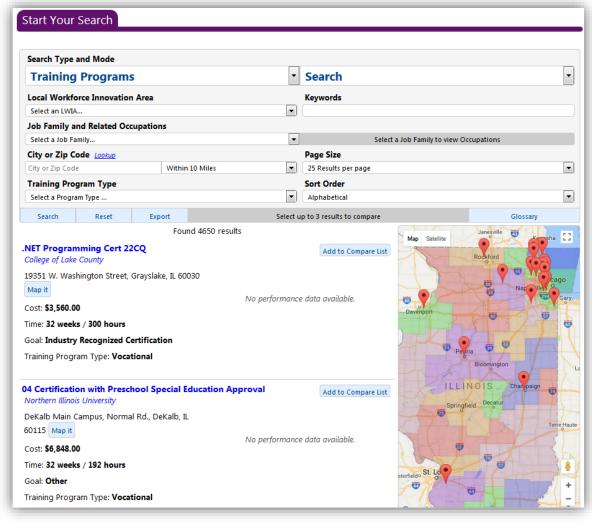
**Get Prepared** 



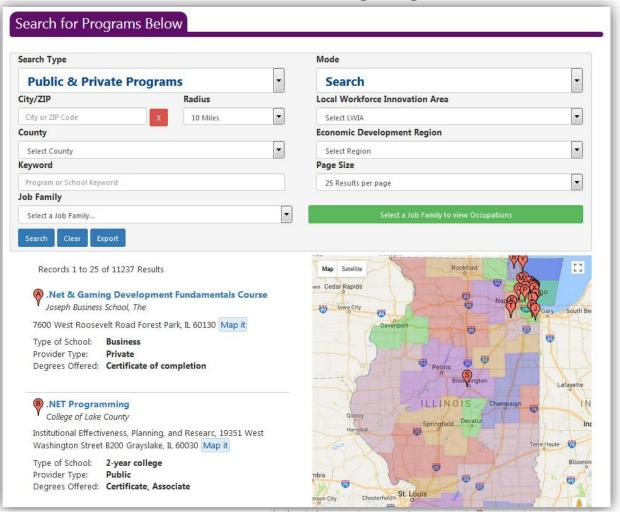


# Tip 3: Research Training

#### **WIOA Approved Training Programs**



#### **Public & Private Training Programs**



Source: Illinois Career Information System (CIS) brought to you by Illinois Department of Employment Security.



# Tip 4: Be Prepared for the Job Market

#### **Job Skills Guide**

#### Job Skills Guides

#### Skills Employers Want

Make sure you have the skills employers want!

Academic skills, technical skills, and workplace "soft" skills provide a solid base for getting into a career. When you are searching for a job, it is important to recognize the skills that you have and include them in your resume and interview. Use those skills to show you are qualified for the job.

To succeed in the workplace, it is important to continue to enhance your skills. You can gain those skills through experience and training. Often, employers provide you with additional technical training. However, it is up to you to demonstrate that you have soft skills, such as a good work ethic and a great attitude.





#### Academic Skills



Mathematics, Reading, Science and Technology, Writing

#### Technical Skills







#### Workplace "Soft Skills"







#### **Resume Writing Guide**

#### Resume Writing Guide

#### Prepare Your Resume

A resume is required for most jobs. Employers will look at your resume to get a summary of your education and work experience. It is a critical document because it is used to decide if you will get an interview. It provides a first impression of your skills and abilities. That means it needs to be as perfect

Writing your resume can be intimidating. That's why breaking it down into chunks can help make it

Below, you will find four articles on each step in the resume writing process. After this, you can also read about our Resume Builder tools.



#### Resume Writing Process





Use Your Resume for Interview Prep





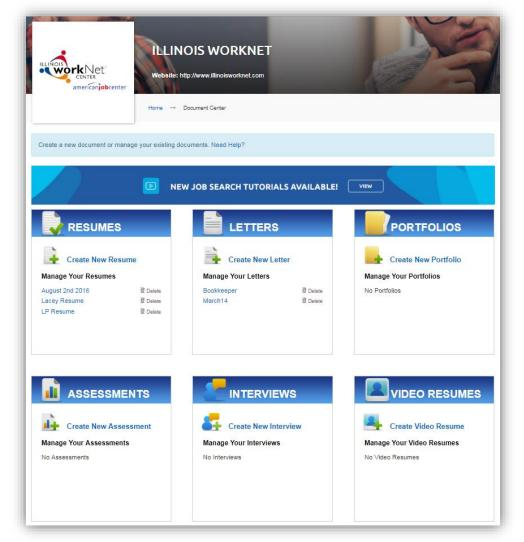




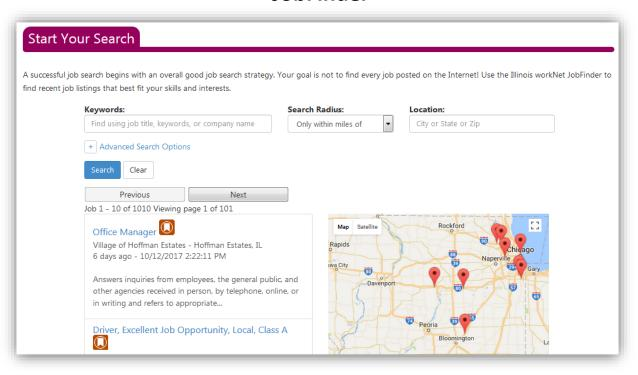


# Tip 4: Be Prepared for the Job Market

#### **Resume Builder**



#### JobFinder



#### Illinois JobLink



How Can Illinois JobLink Help You? Job Search

Source: Illinois Department of Employment Security.



# Other Resources and Tools – Assessments

#### **Skill and Interests Surveys**





**Employment 101 Pre / Post-Assessments** 



Earn Career Development Certificate



Self-Accessed Assessment

#### **NOCTI 21st Century Skills**



Earn NOCTI Certificate



Partner Initiated Assessment

**Observational Evaluation** 



Develop Workplace Skills During Training



Partner Initiated Assessment

**Worksite Evaluation** 





As an Illinois workNet Partner you will have access to FREE Assessments.

An assessment is a process to assist customers in identifying:

- Strengths
- Employability and transferable skills
- Interests
- Work values
- Personal priorities for employment

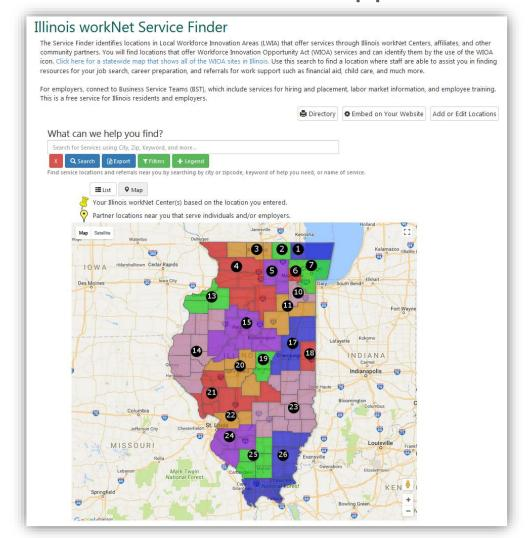
You will have access to assessment overviews, customer guides, and partner guides for each assessment.

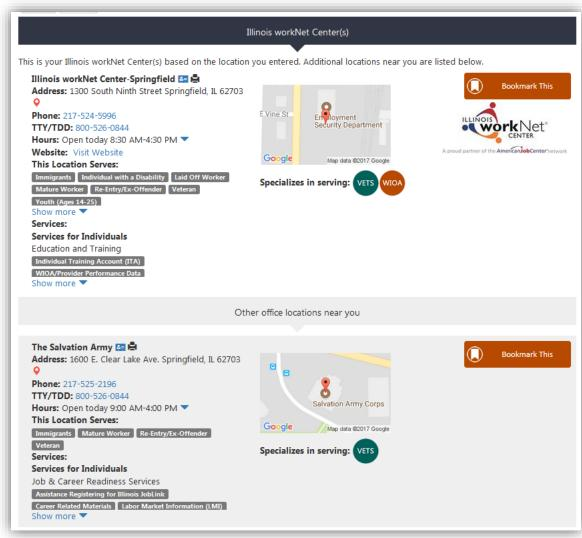




# Other Resources and Tools – Service Finder

### Find work support services and referrals in Illinois







# Other Resources and Tools – Online Guides

#### **Disability Employment Guide**

#### Disability Employment Guide

Use the disabilityworks guide to connect to benefits and services, training, and employment information specific for individuals with disabilities. Whether you are a youth in transition or an adult job seeker the guides can help you reach your career, training and employment goals.

Don't miss out on valuable compensation, benefits, and educational opportunities. You can also use it to connect to services in your community, including finding locations who specialize in serving individuals with disabilities.

Review each category in the Employment Guide or jump to the one that interests you most to get started





#### **Start Here:**

- To connect to disability specific assistance.
- Find resources for Health Care. Social Security and more, as well
- · How to use the Illinois Disability Benefits Estimator to determine eligibility options.



Develop

#### **How to Begin:**

- Find out how to create and manage your personal budget,
- Learn about Ticket to Work, and
- Ways to save and plan for the future.



Explore

#### Here's How:

- To discover your skills and interests.
- · Find a career field that matches.
- · How to find the right training program near you.

Prepare

#### **Get Started:**

- · To create and update your resume.
- · Prepare to master your job search,
  - · The best ways to network and interview to reach your goals.

#### **Money Management Guide**

#### Use these Resources to Help you Manage your Money

Money is what most people want so they can use it to purchase the things they want. Those things may be houses, cars, clothes, fancy dinners, vacations, sports equipment, or electronic items.

People faced with individual life situations look at money differently. The person who is just entering the workforce has a different outlook than someone who has just been laid off. Someone retiring has a different perspective than someone re-entering the workforce after a long absence. The one common thread for all people is that we need to manage our money to achieve the things we want in life.

Select the option below that best fits your sitution to find great resources and helpful information to help you with your current or future money management goals.





Get Started

#### Learn How To:

- · Get started with managing money and saving,
- . Keep a balance of fun and planning, and
- · Start learn good money habits to help you now and in the future.



Get Started

#### Learn How To:

- · Determine the expenses and cost of school or training,
- · Find ways to help pay for training programs, and
- · Options for financial assistance for college or degree programs.



Get Started

#### Learn How To: Learn How To:

- Find resources to help finance your small business,
- · Find best practices and examples to help establish your finances,
- Options for keeping good ongoing finances to help your small business thrive.



Get Started

- · Create and manage your personal
- · Make informed money decisions,
- · Find ways to save and plan for the



# Other Resources and Tools – Online Guides

#### **Veteran Assistance Guide**

#### Veteran Assistance Guide

There are dedicated programs and services for Veterans nationally and in Illinois. Don't miss out on valuable compensation, benefits, and educational opportunities. Learn how to connect to services in your community, including finding Veteran Service Officers (VSOs) who are an excellent resource to assist you with various services, entitlements and programs.

Find out about different career options and how to translate your military skills to help you show you have the skills employers want. Learn about in demand occupations that interest you and if they are available near you.

Learn how to create great resumes and how to search for great jobs more efficiently and effectively. Get tips on networking and interviewing to help you land the right job.

Use all of these tools and tips to help you reach your career, training, and employment goals after your military service.





#### **Start Here:**

- · To learn about Veteran specific assistance,
- · Health Care, Pension, Home Loan Benefits, as well as
- . How to identify and utilize both online and inperson assistance options.



Translate

#### How to Begin:

- · Find out how your military skills translate to civilian jobs,
- · Learn what skills employers are looking for, and
- · What careers you are interested in and if they are growing.



#### Here's How:

- · To create and update your resume,
- · Prepare to master your job search, and
- . The best ways to network and interview.

#### **Youth Guide**

#### Youth Guide

Whether you are looking to explore careers, find training, or just get resume assistance, this guide can help. With quick and easy steps, you will learn more, gain skills and knowledge, and be prepared for the road ahead. Some of the topics we'll cover include:

- · Find Skills and Interests
- Explore Careers
- Find Training
- Start a Resume
- Social Media and Networking
- Job Searching
- Interviewing
- Money Management and Other Supportive Services

Each step will provide you with overview information, a video, and resources you can use to complete the step. Get started today to get on the path to reaching your career, training and employment goals.

Use the Youth Guide PDF to get the same great information in a printable portable version.







. Explore your skills and interests,

Get Started

- · Explore career pathways, and
- · Find training.

Here's How:



Get Started

#### Here's How:

- · Start a resume.
- · Use social media as a marketing tool, and
- · Network with people you know.



Get Started



Get Started

#### Here's How:

- · Beware of fraud and learn experiences from your job, good
- Fill out applications, and
- · Ace the interview.

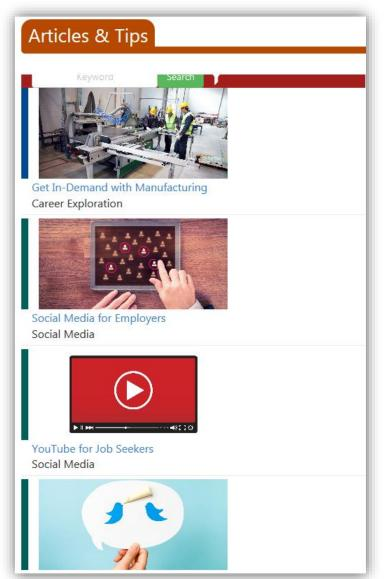
#### Here's How:

- · Spend your earnings wisely,
- Find supportive services, and
- · Focus on success.

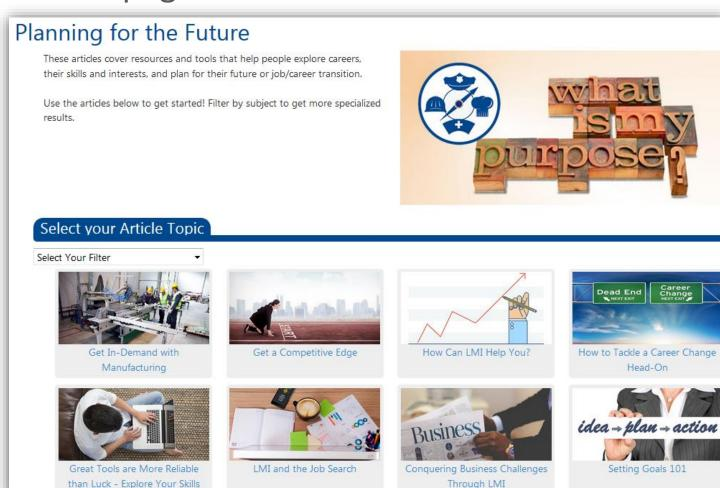




# Other Resources and Tools – Articles

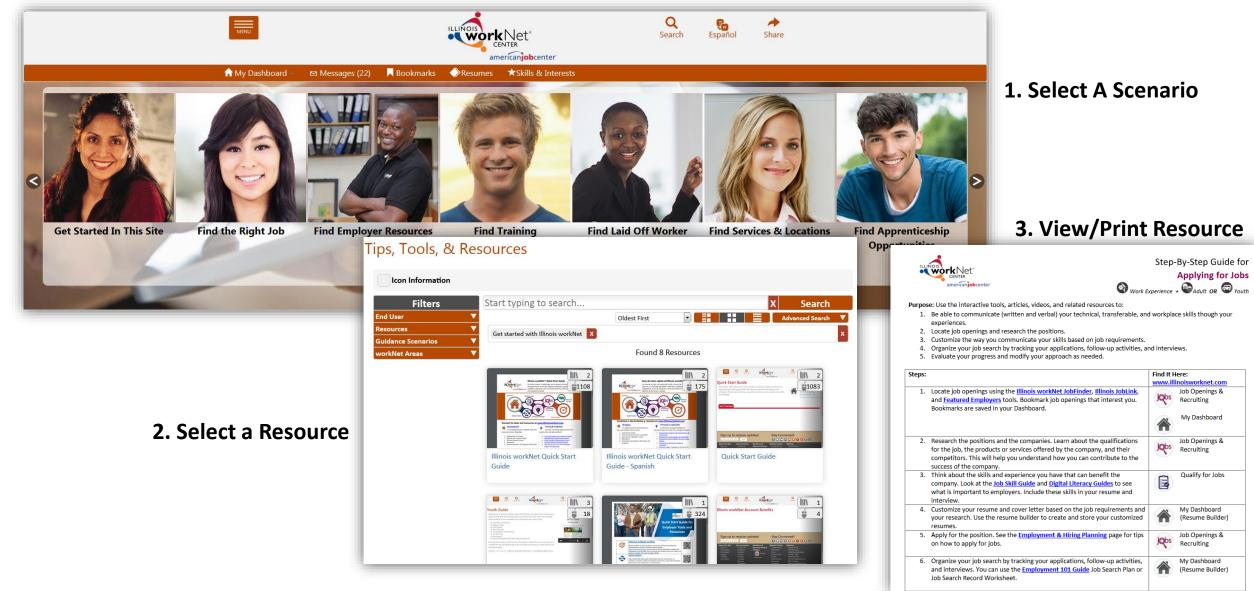


Find Articles on the Illinois workNet homepage and on the article pages within each menu of the site.





# Other Resources and Tools – User Guides





# Thank You!

### Illinois workNet®

Visit: www.illinoisworknet.com

Email: info@illinoisworknet.com

Monday – Friday

8:00 A.M. - 4:30 P.M.

Emails are checked and responded to each business day.

