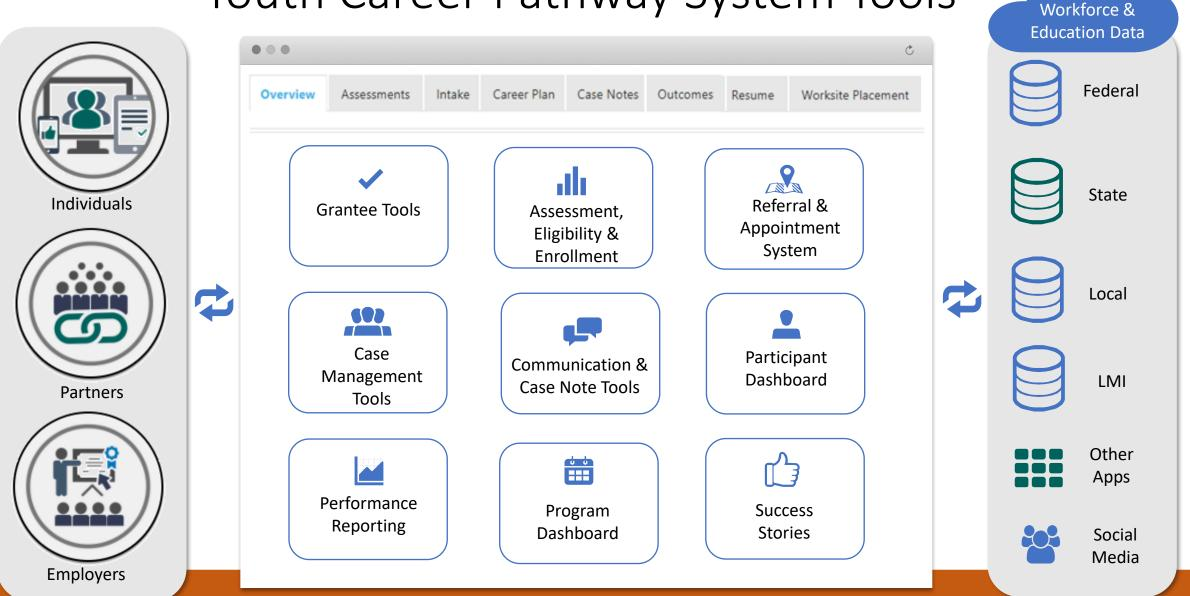


Program Implementation & Facilitation Tools

Agenda

- Instructional/Demo
 - YCP PY21 Program Implementation Tools Overview
 - Demonstrate setting up their program information in Illinois workNet
 - Adding Training Program & Credentials
 - Adding Worksite Information
 - Adding Referral Appointment Times
 - Uploading Files at the Organization Level
 - Next Steps
- Hands on Experience
 - Log into Illinois workNet and navigate to the grantee tools.
 - Enter the following information at your own pace. Illinois workNet staff will be available to provide live TA.
 - Grant information
 - Training Program & Credentials
 - Worksites
 - Practice Adding Appointment Times
 - Practice Uploading Files

Youth Career Pathway System Tools

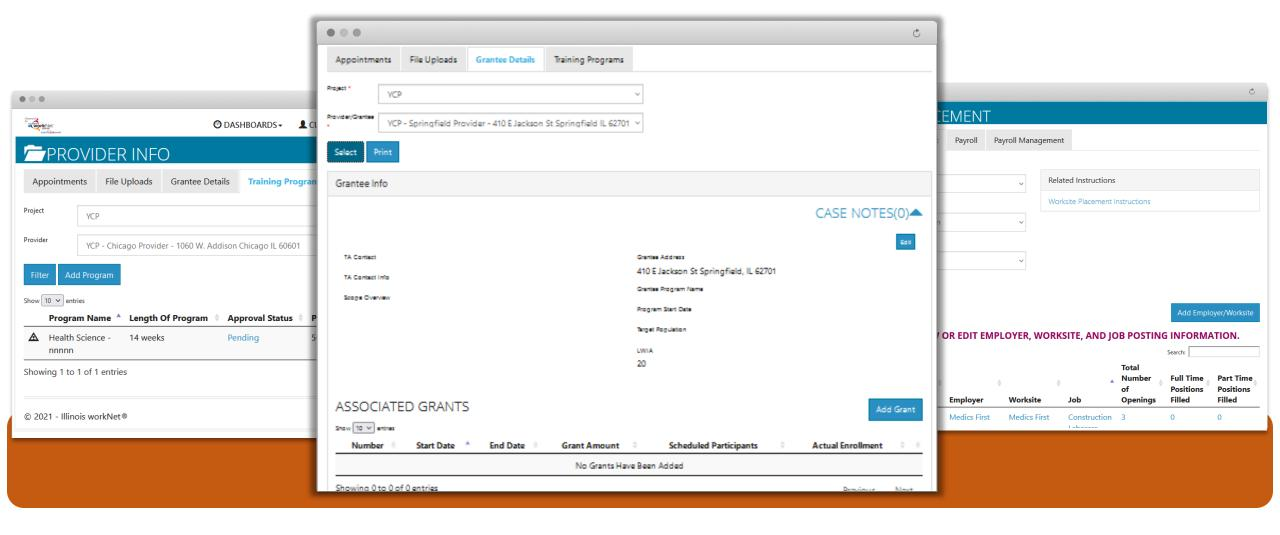


PLATFORM TOOLS

Grantee Tools

Provide grantees/provider partners with organization level tools:

- Grantee Details basic grant information and summaries at a glance.
- Training Programs information used throughout the system tools.
- File Uploads upload program files at the organization level.
- Appointments used as part of the referral tools.

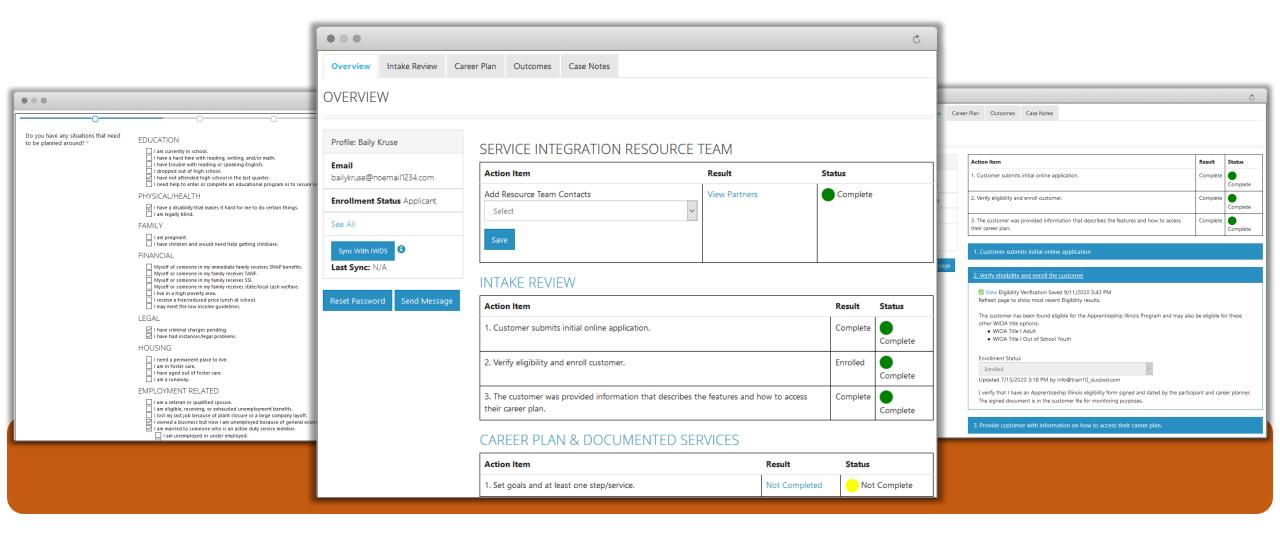


Intake / Eligibility / Referral

Provide grantees/provider partners with intake tools:

- Assess needs in order to reach training and employment goals.
- Identify eligible clients: In-School Youth, Out-of-School Youth.

- Enroll in suitable training and support services.
- Refer for partner support services.

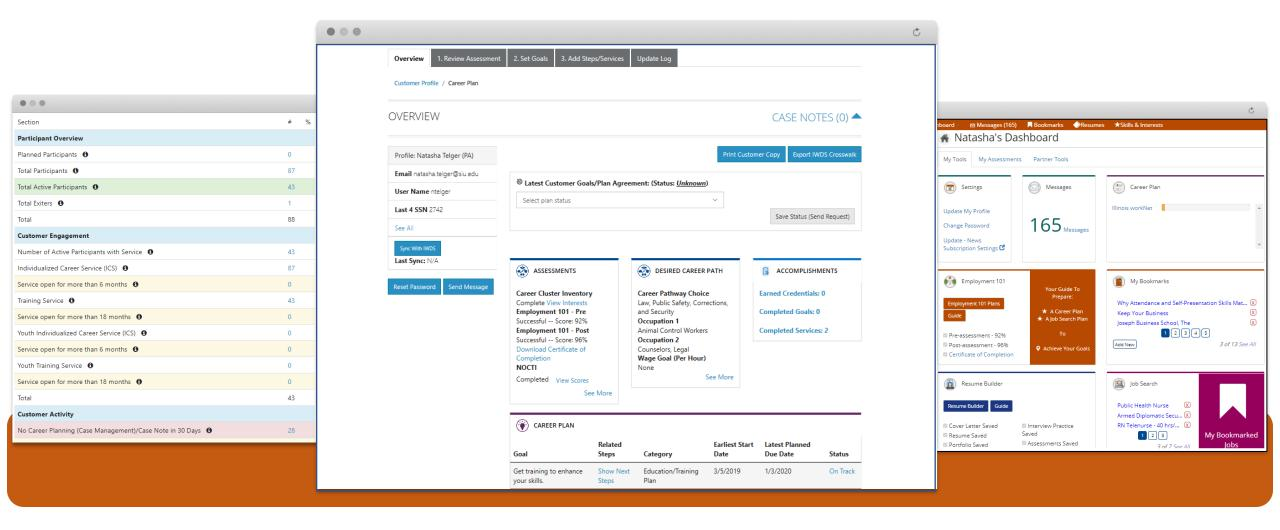


Program Facilitation & Communication

Provide grantees/provider partners with service delivery tools to:

- Develop a plan to reach training and employment goals.
- Assign/update services, providers, worksites, and related costs.

- Communicate using note & message app and automated alerts/notifications.
- Follow/adjust services, performance and monitor outcome data.

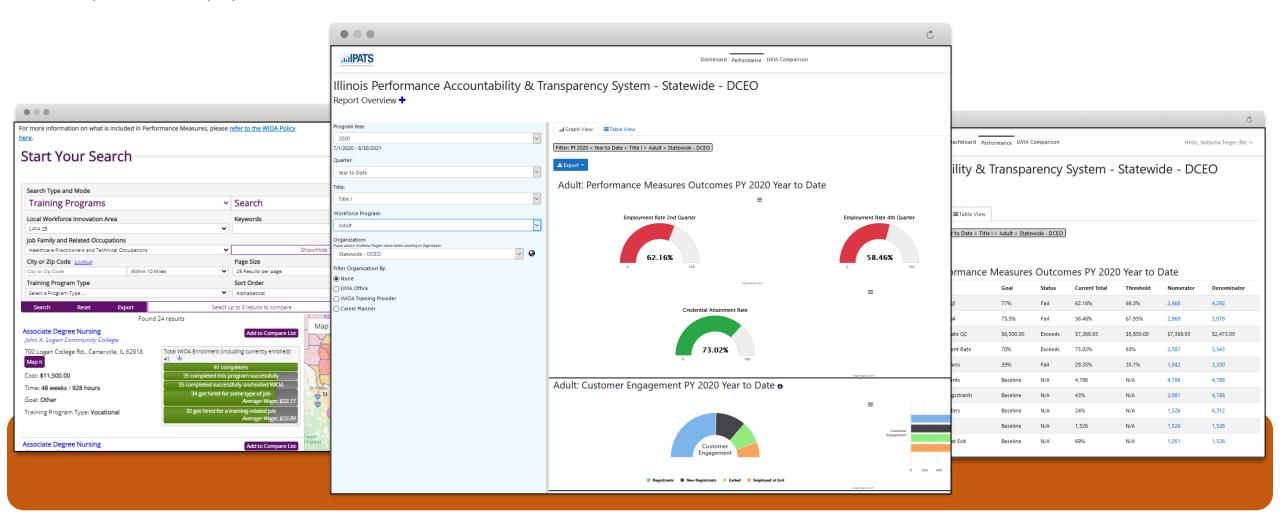


Performance & Federal Reporting

Provide grantees/provider partners with program/partner performance tools to:

- Federal Reporting to upload reporting data to DOL.
- Training Program Performance to view aggregate participant/student completion and employment outcomes.

- **Dashboards & Tables** to filter performance information by timeframe, title, program, geocode, and organization.
- Import/Exports Data to populate dashboard, table data, and other reports.



















Messages (1)
Resumes ★Skills & Interests

YOUTH CAREER PATHWAYS PY2021 PARTNER GUIDE

Back to Workforce & Education Partner Resources.

This guide is intended to be used by grantees participating in Youth Career Pathways PY2021 program. This site will be updated ongoing as the projects progress and materials are needed.

Only partner accounts that have been granted access will see this program listed in their Customer Support Center Group list.



Go to the Customer Support Center to access Youth Career Pathways PY2021 Partner Tools.



ALL RESOURCES



IWIS YCP Dashboard Access the IWIS YCP Dashboard and features. *coming soon*



Full List of Resources Find the full list of resources, instructions, and related policies for



Technical Assistance, Tutorials & Find technical assistance documents, tutorials, training videos, and more.



Partner Tool Updates View this page to see the latest partner tool updates to the YCP Dashboard tool

Submit Success Stories

PROCEDURES MANUAL QUICK START GUIDE



Chapter 1 - Overview

- · Program Background

Next Steps

- Commerce will review and approve training program and credential information.
- Grantees will identify partners (organization and staff) who need to access customers in Illinois workNet/receive referrals. Email the information to <u>info@Illinoisworknet.com</u> and copy <u>shannon.b.hampton@illinois.gov</u> & <u>kenis.williams@illinois.gov</u>
- Grantees will continue to add worksite information as information is available.
- Grantees review the resources available in Illinois workNet.
 - Assessments
 - Employment 101
 - Resume Builder
 - Career Tools
 - Job Skill Guide

