

Suitability Page Overview August 2017



# Agenda

- Suitability Process Flow
  - Enter Training Program Data
  - Complete Online Suitability Application
  - Review Recommendations and Suitability Page
- Suitability Page Overview
- Next Steps

#### **Suitability Process Flow Overview**

Provider staff enter training program information that includes:

- Location
- Description
- Delivery
- Career Pathway
- Program Delivery and Outcomes
- Baseline Requirements

Aug 16 Webinar

Customer completes the online application that includes:

- WIOA Pre-Screening
- Suitability
  - If the customer is suitable, they are referred to the local LWIA.
  - If suitable, a program is recommended.
- Basic Application

Aug 23 Webinar

#### Application populates:

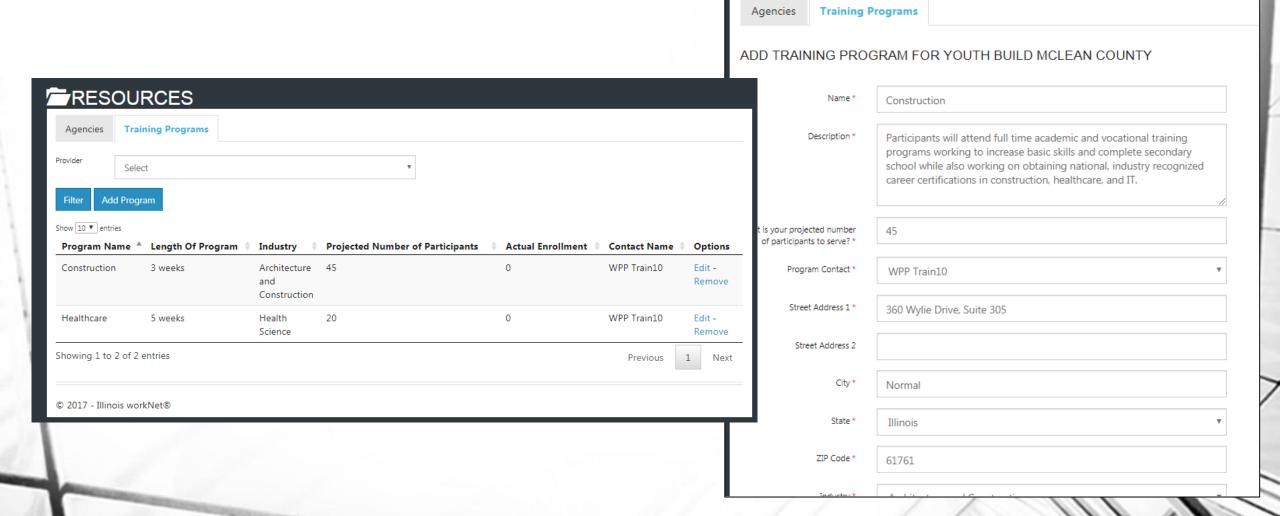
- Customer Support Center
  - Adds customer to the appropriate group.
- Suitability Page
  - Aligns customer to recommended training programs based on the "hard stop" requirements within the training program profile.
  - Populates the other "things to consider" when selecting a training program.

Staff completes the suitability review within the Customer Support Center:

- Ensure they meet WIOA eligibility requirements.
- Review employment goals.
- Review recommended training programs.
- Select best fitting recommended program, after reviewing customer application information.

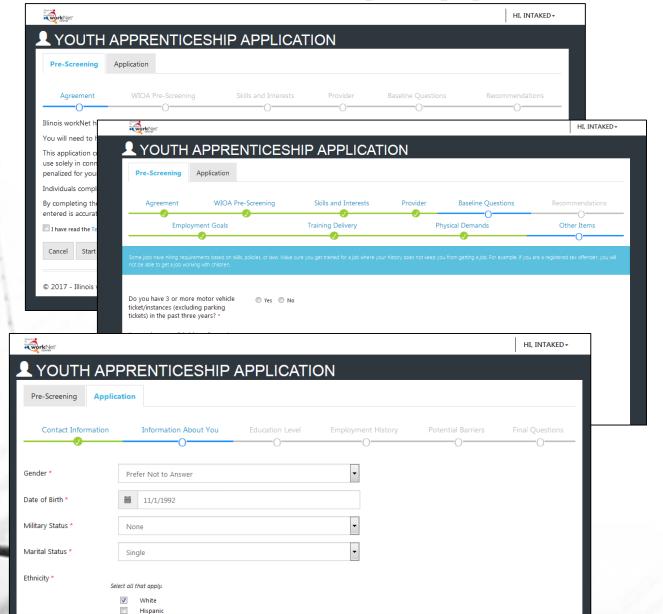
Aug 30 Webinar

## Training Program Information Data Entry



RESOURCES

#### Online Suitability Application Overview





Complete Online Suitability Application

Customer Instructions - August 2017 v2



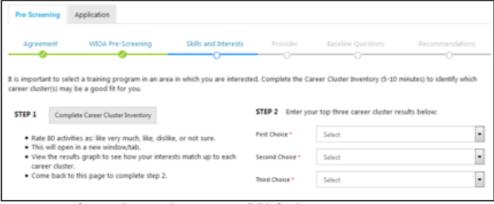
#### Why do you need to complete the online suitability application?

It is important to find a program that is suitable for you. Suitable means "right for a particular purpose, person, or situation". The online suitability application collects information about your skills, interest, abilities, and experiences. This information is used to find a training program that is "right" for your purpose (goals) and situation.



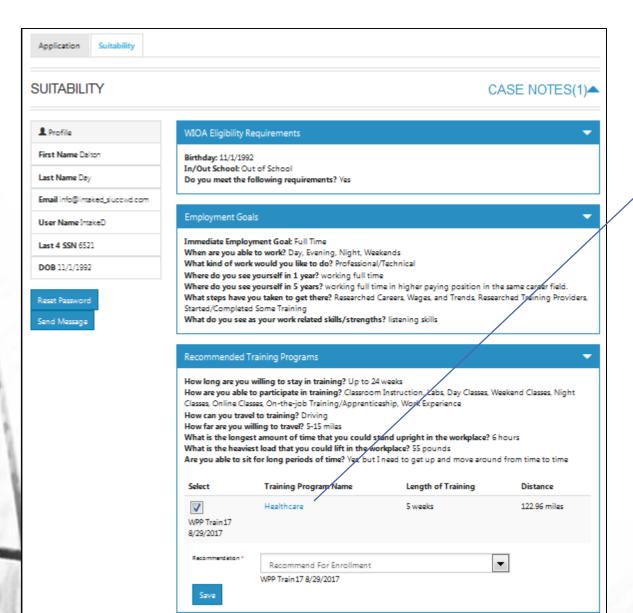
How do you complete the Youth Apprenticeship and Career Pathway Online Suitability Application?

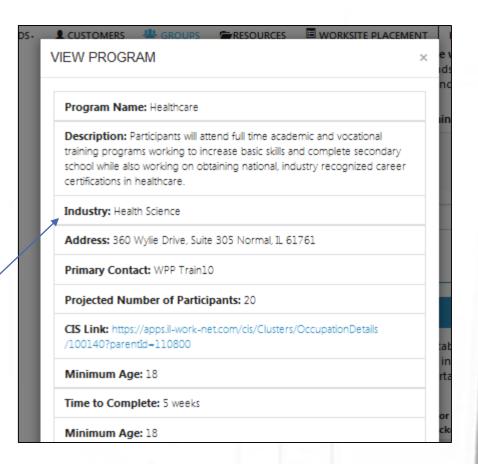
- Go to www.illinoisworknet.com/YACPapply.
- Login with your existing Illinois workNet account. If you do not have an Illinois workNet account, setup an account.
- 3. Read and agree to the Terms of Use to continue.
- 4. Complete the Pre-screening section of the application.



- a. Answer a few questions to make sure you are eligible for the program.
- If you are eligible, you will complete a skills and interest survey. This survey will show you which career pathways may be a good match for you.
- c. You will enter in your top three career pathways into the suitability application. The system will check to see if there is a training program for one or more of your selected pathways.

## **Suitability Page Overview**





#### View Non-Recommended Training Programs

Nine "hard stop" baseline requirements are identified in the following table. If the information provided in the customer's application does not align with the training program information, the program will not be recommended. The following table will help you understand why certain programs were recommended and others were not.

Name	Industry	Medical Tests	Drug Test	Vision	Appearance	Taste/ Smell	3 or More Tickets	Valid License	Background Check ①
Construction	No	Yes	Yes	Yes	Yes	Yes	Yes	Yes	Yes
Food Service	No	Yes	Yes	Yes	Yes	Yes	Yes	Yes	Yes
Radio	No	Yes	Yes	Yes	Yes	Yes	Yes	Yes	Yes
Hotel	No	Yes	Yes	Yes	Yes	Yes	Yes	Yes	Yes



- Enter training program information.
- Use Online Suitability Application and Suitability Page
- Attend Dashboard Overview and Technical Assistance Webinar Next Week

## **Setting Up Your Account**

- 1. Go to <a href="https://www.illinoisworknet.com">www.illinoisworknet.com</a> and create or log into your Illinois workNet account.
- 2. Make sure your organization's location is set up as a partner in the <u>Illinois workNet</u> <u>Service Finder</u>.
- 3. Request to become a partner by sending an email to <u>info@illinoisworknet.com</u>. Include the following information:
  - Reason for the email: I would like to request an Illinois workNet partner account.
  - Your name as it appears in your Illinois workNet account.
  - Name of your organization as it appears in the Illinois workNet Service Finder.
  - Organization address and work phone number.
- 4. We will review your request, confirm your information is accurate, and provide you with a partner account.