

Community Youth Employment Program (CYEP) Program Tools

November 15, 2017

CYEP Program Tools

Agenda



- Program Information Entered In Illinois workNet
- Program Tools Overview
- Application and Customer Information Demonstration
- Next Steps

CYEP Program Tools

Enter Program Information Into Illinois workNet

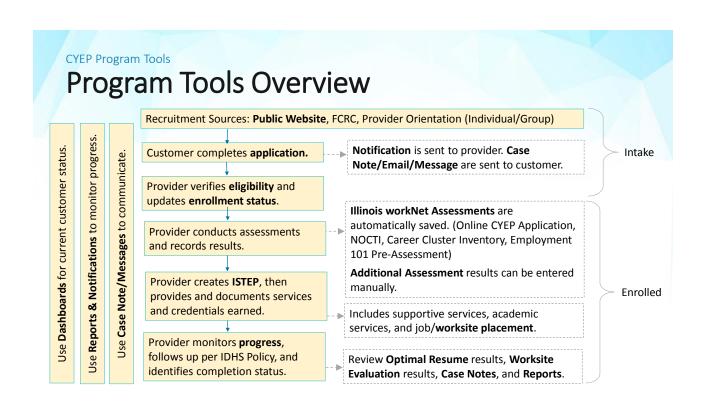


Why? Easy access to all program information in one place.

What to include:

- · Planned/Actual Services
 - · Supporting documentation such as a syllabus
- Worksite Placement
 - · Supporting documentation such as worksite agreements
- · Credentials Earned
 - · Supporting documentation such as a copy of a credential

What <u>not</u> to include: Documentation that includes information such as a full Social Security number.

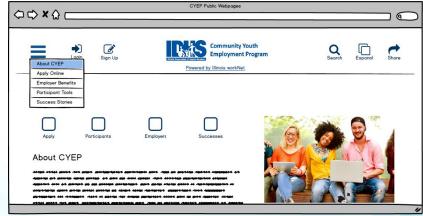


Recruitment Tools

Public Website

(SHORT URL TBD) is used to "package" Community Youth Employment Program information to provide a consistent message across the state. It includes:

- · Overview of the program
- Eligibility requirement information
- Access to the application
- Benefits for participating employers and how to participate
- Overview of tools available to program participants
- Success stories



Customer View

Application

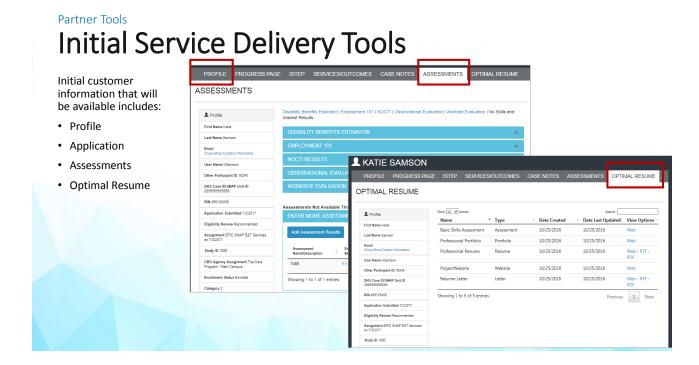
Customers complete the online application which:

- · Collects initial assessment information
- Connects customers with providers via Illinois workNet CYEP partner tools.

It includes basic information such as:

- · Contact Information
- · Employment Goals
- Demographic Information
- Education Level/History
- Employment History
- Potential Barriers to Employment





CYEP Providers

Next Steps



- Use the partner guide: www.illinoisworknet.com/CYEPpartners
- Gain access to the Illinois workNet tools
- Become an Illinois workNet NOCTI site
- Prepare to have customers complete the online application
- Mark your calendar for weekly CYEP TA webinars